

STANDARDIZED DOSAGE & ADMINISTRATION OF HERBAL MEDICINE, HOME REMEDIES, DIET, AND YOGA FOR

BRAIN STOKE, PARALYSIS, PARKINSON, ANY NEURO LOGICAL DISORDERS, VERTIGO, BELL'S PALSY (TREATMENT PROTOCOL)

Treatment protocol to be followed for Brain Stoke / Paralysis / Parkinson / any neuro logical disorders / vertigo / Bell's palsy

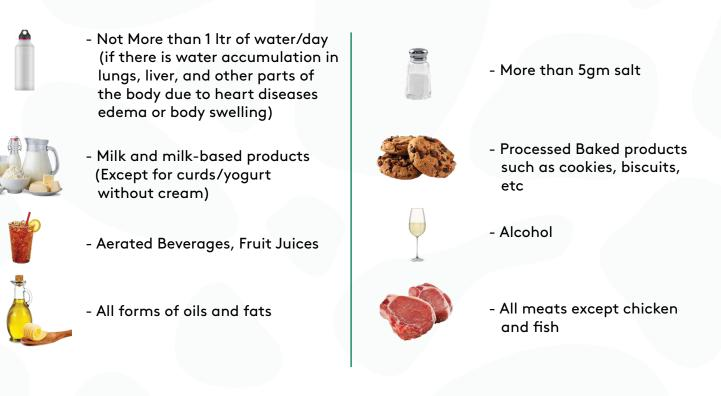
MORNING		
STEP 1	On an empty stomach, drink 15 ml each of Anti Ageing Support (S-1), Cardio Vascular Support (S-3) and Immune Care (S-7). All these three supplements can be mixed together and consumed by diluting it in 30 ml water.	
STEP 2	Immediately after drinking the supplements, the following home remedies must be chewed and swallowed; (a) Garlic-About 2-3 small pieces. (b) Ginger-About ½ cm sliced. (c) Fenugreek Seeds [soaked in water overnight or sprouted] – ½ teaspoon. Note-The above-mentioned home remedies are pre-biotics which are beneficial for the gut health.	
STEP 3	Yoga – Meditate for 20 minutes, 40 sets of Pranayama viz. Bhastrika and 20 sets of Anuloma Viloma. Note – Yoga can be practiced as per your comfort level, the above mentioned information is merely a guideline. Take 100 ml Banana stem juice if available. Check QR code for recipe.	
STEP 4	Consume Flax drink as the first course of your breakfast. Note – Flax Drink is rich in Omega 3 and Omega 6 Essential Fatty Acids (regulates the metabolic activities of the cells) and Lignans (detox the cells). Please check QR code for recipe.	
STEP 5	Breakfast–After consuming the Flax Drink, if you are still hungry, eat some fruits and other preparations, flax diet itself is called as wholesome food.	
AFTERNOON		
STEP 1	Lunch – Drink one glass of raw vegetable juice and ensure that less than 30% of your meal comprises of cereals (rice, wheat, ragi or minor millets) and more than 60% of your meal comprises of vegetables and leafy vegetables, and less than 20% of fish or chicken. The starch should be removed in the rice (method of removal of starch- after boiling the rice remove water).	
EVENING		
STEP 1	(time is indicative) Drink 1 glass of Flax Drink as a snack	
	Consume more super cereals food.	

NIGHT	
STEP 1	Before dinner, Drink 15 ml each of Anti Ageing Support (S-1), Cardio Vascular Support (S-3) and Immune care (S-7). All these three supplements can be mixed together and consumed by diluting it in 30ml water.
STEP 2	Dinner – Drink one glass of raw vegetable juice before dinner. Ensure that less than 30% of your meal comprises of cereals and more than 60% of your meal comprises of vegetables and leafy vegetables and less than 20% of fish or chicken. Please note: If there is gastric problem don't take synthetic medications as it will spoil the GUT beneficial microbes, in place of that take Gastro Support after food till the problem is solved. Consume more super cereals food.

2.Super Diet

Healthy Foods & Recipes

Foods that should not be taken during the treatment:



DIET TO BE FOLLOWED DURING THE TREATMENT

Pre-Biotics	To be consumed once a day: (a) Garlic – About 2-3 small pieces. (b) Ginger – About 1 cm sliced. (c) Fenugreek Seeds [soaked in water overnight or sprouted] –1 teaspoon. Should be consumed once in the morning on an empty stomach. This is food for the beneficial microbes in the gut of the body and this acts as natural pre biotics and These microbes release enzymes which acts as a catalyst and helps in breaking down the food in the gut effectively. The nutrients from the foods helps in nourishing the cells in the body.
Banana Stem Juice	To be taken twice, once in the morning and once in the evening. Helps in removing calcareous formations in the arteries and capillaries. This must be consumed twice a day (if possible), 100 ml each time.
Flax Drink	Two times a day once in the morning and once in the evening. It contains omega 3 and omega 6 essential fatty acids (this helps in regulating the cellular metabolic activity and the cellular respiratory system) and high amounts of lignans (this helps in detoxifying the cells). One portion of flax diet has the nutritional equivalent of 100 KG of peanuts.
Leached raw vegetable juice	Leached raw vegetable juice should be consumed twice a day. It acts as a natural supplement for maintaining cholesterol levels in the body and helps in thinning the blood, it also adds a rich nutritional value to the diet.

Leached Cooked Leafy vegetables	Minimum 40-60% of your meal should consist of leached,Leafy vegetables and vegetable preparations.
Pulses	Only 5-10% of your meal should consist of pulses.
Cereals	Only rice and wheat should be consumed as it contains low levels of potassium. No more than 40 to 50 % of cereals should be consumed in each meal, as cereals contain 13-14% of indigestible protein and 65 to 70 % carbohydrates, for digestion it requires a lot of manual work, otherwise it will accumulate as a fats and which will enhances the glucose level in the body. No coarse grains should be consumed as it contains high levels of potash.
Super cereals food	Consume more super cereals like Maize, Soya, Beans, etc.
Fish	Up to 20% Baked fish with herbs can be consumed in a meal as it supports in regeneration of the kidneys and other organs.
Chicken	Baked chicken can be consumed, however it should not constitute to more than 5% of the entire meal.
Spice Drink	This can be consumed to help with allergies, fever, cold and cough.

2.1 Super diets different recipes

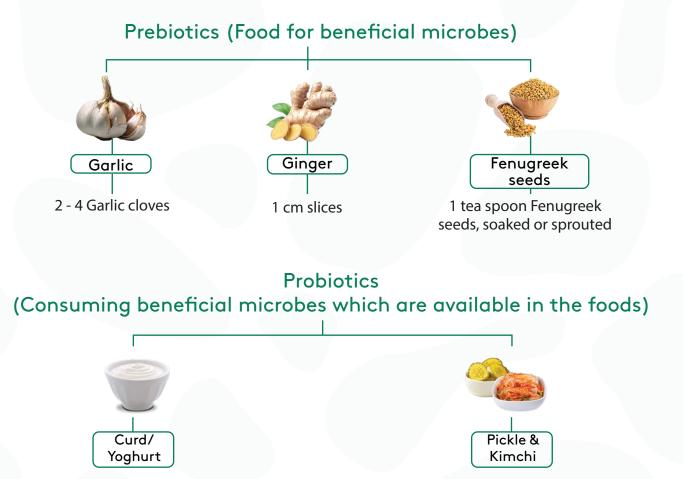
2.1.1 Leaching of Vegetables (For removal of potash and other pesticides)

Vegetables and leafy vegetables should be immersed in water overnight, discard the water. Thereafter, wash the vegetables/leafy vegetables in hot water before use for Kidney patients- while preparing the vegetables/leafy vegetables preparations the water released from the vegetables /leafy vegetables should be removed.

Remember, raw vegetable juices are harmful for those suffering from Chronic Kidney Disorders.



2.1.2 Prebiotics and Probiotics



2.1.3 Flax Drink

Flax seeds contain high levels of Omega 3 and, Omega 6 essential fatty acids and a substantial amount of Lignans. These essential fatty acids help in bolstering cellular metabolic and cellular respiratory activities, and lignans help in detoxifying the cells. One tablespoon of flax seeds, i.e. 15 grams and one table spoon flax oil, have a nutritional value equivalent to 100 kilograms of peanuts, or 6 kilograms of cashew nuts, or 1 kilogram of salmon fish. Adding 1 tablespoon of cold pressed flaxseed oil to flax drink, doubles its nutritional value.

Ingredients

Flax Seeds 1 tbsp (15 grams)

Cold Pressed Flax Seed Oil

1 tbsp (15 grams)

Curds (Yogurt)

100 grams

Preparation Guide

In a small mixer grinder or a coffee grinder, grind the flax seeds to a fine powder.

In a medium jar of a mixer grinder, add all the ingredients and give it a churn

> Flax Seed Powder Cold Pressed Flax Seed Oil Curds/Yogurt

Please not: If suffering from cold and cough use warm water





- Drink the flax drink within 15 minutes of preparation
- Do not consume the flax drink if you are allergic to it.
- Generally, any forms of seeds will produce heat in the body as it contains oils. To help counteract this, drink buttermilk or pomegranate juice and/or eat salads, green gram, foods rich in vitamin c, fruits and vegetables.
- Only freshly made flax drink must be consumed, it should not be prepared and stored for later consumption.

- DO NOT roast or heat flax seeds before consumption.
- DO NOT powder the flax powder and store it, flax seeds must be powdered just before consumption.
- Pregnant women and breastfeeding mothers must not supplement their diet with flax seeds, they must consume the flax drink under the consultation of a nutritionist.

2.1.4 Banana Stem Juice

ш

н О

Z

Banana stem is loaded with Vitamin B6. The taste of banana stem is bland with a slight bitter after taste. It helps in improving the overall health, assists with weight loss and people suffering from urinary tract infection, heartburn, cholesterol problems, constipation, acidity and ulcers. It helps in increasing the production of insulin and haemoglobin in the body, helps in retaining the muscle tone and helps in detoxifying the body. It also aids in the removal of calcareous deposits in the body such as kidney stones and gall bladder stones, and helps in preventing high blood pressure.



Ingredients

Banana stem (100 gram for 50 to 75 ml of juice)

Recipe

Remove the outer layers of the banana stem.

After chopping the stem into small pieces & get the juice from juice extractor.

Add little buttermilk or few drops of lemon juice for more effective.

2.1.5 Raw Vegetable Juice



Beetroot

Bottle Gourd

Carrot

Cabbage

Cucumber

Celery or Coriander Leaves About 20 grams

Pineapple or apple or any fruits

Betel Vine Leaf

Preparation Guide

Leach all the raw vegetables and use a juice extractor or any other modes available to extract juice from the vegetables

ΝΟΤΕ

This Juice helps in controlling cholesterol and helps in thinning the blood. All the ingredients (except for coriander leaves and betel vine leaves) should be added to this recipe in equal proportion; all these vegetables must be leached before the preparation of the juice.

2.1.6 Coriander leaf soup (It acts like a water pill/diuretic medicine)

Act like a water pills that is drains out excess fluid and salts

Ingredients

Coriander Leaves

100 grams

Garlic

15 grams

Ginger 15 grams

Green Chili 1

Preparation Guide

Pound all the ingredients.

Add all the ingredients to a pot and boil the contents as required. (10 mts)

-Onion a small amount; about 5% of the soup

Tomato a small amount; about 5% of the soup

> Water As required



ΝΟΤΕ

While consuming this soup, the potassium levels in the body must be observed as the potassium levels should not go beyond the normal levels (CKD Patients).

2.1.7 Moringa Soup

Moringa leaves are rich in Vitamin C, Calcium, Iron, Ammino Acids, Protein and Potash; all these vitamins and minerals help the body heal and build muscle. It is also packed with anti-oxidants and substances which can protect the cells from damage. Moringa is also known to possibly boost the immune system of the body.

Ingredients

Moringa Leaves	Garlic
250 grams	15 grams
-	-
Coriander Leaves 30 grams	Green Chillies 1
-	-
Black Pepper 4	Curry Leaves
-	-
Tomato	Ghee
1	½ teaspoon
-	
Onion	Butter
1	
-	
Water	
1 liter	
-	
Ginger	
15 grams	

Preparation Guide

Add all the ingredients in a cooker or pot and boil it for 10 minutes ; after which grind all the contents in a mixer-blender. -Salt can be added to make the soup palatable HOWEVER people suffering from Kidney, Heart, Liver and Paralysis related problems should limit the amount of salt consumption to less than 5 grams a day.



2.1.8 Graviola Powder (It supports in BP normalisation)



Graviola powder helps people who suffer from High Blood Pressure, Cancer, Liver Problems, Chronic Kidney Disease, Gastrointestinal Problems and Rheumatoid Arthritis.

Add 2.5 grams (1/2 teaspoon) with any of our health supplements or mix it with the flax drink, or it can be consumed as is by mixing it with a little water.

2.1.9 Turmeric Powder Tablet and Cream

a. The turmeric powder tablets : It is pungent to taste. It is recommended to consume one or two tablets a day. It has rich antioxidant value i.e curcumin.



Ingredients

Turmeric Powder ½ tsp -Pepper Powder 1 pinch -Water

few drops

Preparation Guide

Mix all the ingredients together to form a small tablet.

b. Turmeric powder cream for open wounds due to varicose vein or any reason:

Ingredients

Turmeric Powder ½ tsp (15gms)

Pepper Powder 1 pinch

Coconut oil few drops

Preparation Guide

Mix all the ingredients together to form a cream/paste.



2.1.10 Neem and Peepal Extract



Ingredients

Neem Leaves *8 leaves*

Peepal Leaves *3-4 leaves*

Preparation Guide

Grind all the leaves with a little water and extract 15 ml of liquid

2.1.11 Fermented Rice (It acts like a probiotic)

Supplements Vit B-12 and other micro and macro nutrients value with pro biotic nature

Fermented rice is a good source of prebiotics, it is rich in Vitamin B-12 and other nutrients. We recommend you to incorporate this into your diet. We recommend that you do not store the fermented rice after preparation, and that you only consume it freshly made

Ingredients

Boiled Rice 250 gms -Buttermilk 1 spoon

Preparation Guide

Add buttermilk to the boiled rice and store it overnight in room temperature. The fermented rice should be ready to consume the following morning



2.1.12 Oil less Fish (It is easily digestable protein & it is rich in omega 3 fatty acids)

(acts like a water pill and also supports in cell regeneration in kidney)

Ingredients

Fish 1 kg (cubed or as fingers)

> Ginger 1.5 inch piece

Garlic Paste 1 full pod (all the pieces in the garlic)

> Green Chilis 3

Coriander Leaves 1 fistful -

> Mint Leaves Half Fistful

Lemon Juice As required

Preparation Guide

Make a paste of all the spices and vegetables

Smear this paste on the fish pieces and marinate it for 15 mins

This can be cooked in two ways-

Method 1 Steam the fish for 15 to 20 mins

Method 2 Place the marinated fish in a tawa or griddle

Add two spoons of water and cook the fish by pressing the pieces with a spoon and cook on all sides on medium heat for 15 mts to 20



Preparation -Fish curry: Fry the paste with few drops of oil and after that add boiled water as per required curry consistency and place the washed fish and further boil it for 10 minutes or till it comes to boil. This curry can be eaten with rice or bread.

2.1.13 Oil less Mushroom (It is easily digestable protein)

(acts like a water pill and also supports in cell regeneration in Liver and other organs)



Ingredients

Mushroom 1 kg (cubed)

Ginger 1.5inch piece

Garlic Paste 1 full pod (all the pieces in the garlic)

Green Chilis 3 -Coriander Leaves 1 fistful -Mint Leaves Half Fistful -

Lemon Juice As required

Preparation Guide

Make a paste of all the spices and vegetables

Smear this paste on the mushroom pieces and marinate it for 15 mins

This can be cooked in two ways-

Method 1 Steam for 15 to 20 mins

Method 2 Place the marinated mushroom in a tawa or griddle

Add two spoons of water and cook the mushroom by pressing the pieces with a spoon and cook on all sides on medium heat for 15 to 20 minutes

2.1.14 Chicken Curry

Ingredients

Chicken 1 kg (Deskinned and cut into medium pieces) Onion

1 (medium-sized and chopped) Green Chillies

3 (chopped) Ginger

1 inch Garlic 1 pod (1 piece) Coriander Leaves 2 tbsp (chopped) Mint Leaves 1 tbsp (chopped) Tomato 1 (chopped) Pepper Powder ¼ tsp Garam Masala ¼ tsp



Preparation Guide

Put all the spices and vegetables in a blender and make a paste of it, add a little water to adjust consistency Smear this paste on the chicken and marinate it for 30 minutes

This can be cooked in one of two ways-

Method 1-

- Place the marinated chicken in a pressure cooker, do not add water to it.
- Close the lid and on a medium flame cook it for one whistle. (In other words, boil it for 20 to 25 minutes)

Method 2 –

Place all the chicken in a pan or a kadai.

Place a lid on it and cook on a medium

• flame, add water to adjust consistency.

10

• Switch off the flame and wait for the pressure to normalize.

2.1.15 Vegetable / Leafy vegetable (Rich in calcium) Curry or Any kind of preparation

Ingredients

Leached Vegetables 95 % -As required (Except green banana) Pulses 5 (Except Red gram and horse gram) Onion 1 Tomato

Coriander Paste 1 tbsp

Mint Leaves Paste 1 tbsp

Preparation Guide

Green Chili 3 Ginger & Garlic Paste 1 tbsp

Garam Masala To taste

Turmeric Powder ¼ tsp Water

400 ml or 2/3rd of all the ingredients



Chop the chilis, onion and the tomato (remove the seeds from the tomato)

Add all the ingredients in a pressure cooker

Leached Vegetables/Leafy vegetables and pulses boil it and remove the water

After that put all other ingredients of masala (spices) as mentioned in sl no 3 to 10 and boil it properly and give tadaka (tempering) with few drops of oil less than $\frac{1}{2}$ tea spoon

Do not add salt

2.1.16 SUPER Cereals food (Easily digestable Carbohydrates)

Ingredients

Rice or Wheat less than 20 to 25 %

Leached Vegetables more than 60% Chopped Onion

Coriander Paste 1 tbsp Green Chili

3 Ginger and Garlic Paste 1 tbsp Mint Leaves Paste

1 tbsp

Pulses Should be less than 5 to 10% to of the recipe (any pluses except red gram and horse gram) separately cook and add to the preparations because the boiling point for pulses is more)

> Curry Leaves 8-10 leaves

Garam Masala One pinch

Turmeric Powder ¼ tsp

1/2 tea spoon ghee or cold pressed oil



Preparation Guide

- Rinse and wash the rice or wheat and pulses
- separately cook pulses and add to the vegetables and other ingredients in the preparations because the boiling point for pulses is more.
- Put all the ingredients in a pressure cooker.
- Cook on a high flame for 3-4 whistles or until the khichdi is cooked (In other words, boil it for 20 to 25 minutes).
- Put tadka with very little oil, mustard and curry leaves.

ΝΟΤΕ

2.1.17 Super Salad

Ingredients

Radish Any Leafy vegetables Onion Green Gram (Sprouted) Bengal Gram (Sprouted) Peanuts (Sprouted)

Carrots Cucumbers Sweet Potato Tomato Coconut Beetroot Any dry fruits



Preparation Guide

Leach all the vegetables- (overnight and rinse in hot water) Grate all the vegetables and mix them together with any type of dry fruits Add some spices (chat masala) and garnish as required

2.1.18 SPICE DRINK (Enhances body immunity power)

Spice Drink provides relief from cough, cold and fever. The medicinal properties present in this drink also helps with the digestion process and enhances body immunity.

Ingredients required to prepare250 ml (8.5 fl. Oz.) of Spice Drink

Ginger 1 to 1/2 inch **Black Pepper** 2.5 grams (0.10 Oz. or 1 teaspoon) (8 no) Cloves 2.5 grams (0.10 Oz. or 1 teaspoon) (4 no) Cardamom

2.5 grams (0.10 Oz. or 1 teaspoon) (1)

Cinnamon 2.5 grams (0.10 Oz. or 1 teaspoon)(1 inch)

Jaggery 2.5 grams (0.10 Oz. or 1 teaspoon) - For taste

> Water 150 ml (8.5 fl. Oz.)



Preparation Guide

Pound all the ingredients and boil it for few mintues Add the water in a pot along with the ingredients and bring to boil Once the solution comes to boil, bring down the flame and simmer for the next 5-10 minutes Pass the solution through a sieve store it in thermos

Consumption Guide

Consume as recommended Else, drink it twice or thrice a day as required like tea

3. Remember for speedy recovery

3.1 What medicines to be avoided during treatment for a speedy recovery?

Except for the medication/tablets consumed for diabetes and blood pressure, all other tablets related to/for cholesterol, blood thinners, water pills (diuretic tablets), gastric tablets, uric acid tablets, Vitamin B12 tablets, Vitamin D tablets, Allergy tablets, anti depression tablets and neuro tablets can be avoided from day one of the treatment, as all these medicines can be supplemented through our treatment protocol with diet. For example, raw vegetable juice acts like cholesterol and blood thinner tablets.

Note:The aforementioned recommendation is merely a guideline, those wishing to continue with the synthetic medicines can do so, but do keep in mind that synthetic medicines damage the liver and kidney cells, and recovery is very slow.

3.2 Tapering of Diabetic and BP Medication

During the course of treatment, the glucose levels start normalizing in about 3-4 days, and the blood pressure starts to normalize in 15-30 days. Those who are taking insulin, on the 4th day, whatever the units they are consuming, it should be tapered by 3 units every time. For example, if you are taking 10 units in the morning, you should now take 7 units, and so on throughout the day. Thereafter, with every passing week of Miracle Drinks treatment, per unit dosage of insulin should be reduced by 3 units each time. For example, if you are taking 10 units per dosage in this current week, you should reduce it to 7 units per dosage the next week. By following the recommended diet and treatment protocol, the body starts to produce insulin.

Those who are taking tablets for diabetes, on the 4th day, 25% of the tablet volume should be tapered down, and thereafter by monitoring the glucose levels, the tablets must be tapered further. By following the recommended diet and treatment protocol, the body starts to produce insulin.

The blood pressure starts normalizing after one or two weeks of Miracle Drinks treatment; therefore, Blood Pressure medication should also be tapered under the guidance of a doctor.

Note – All of the above-mentioned recommendations should only be executed under the guidance of a doctor.

3.3 How does Miracle Drinks works on Brain rejuvenation?

It may acts as a prebiotic, which is beneficial to the microbes in the gut system. This leads to the activation of the microbes, which prompts the release of different types of enzymes. These enzymes act as a catalyst to release different types of nutrients from the food consumed and nourishes the cells in the body. It also acts as an antioxidant and detox(s) the cells. Combinations of the herbal medicinal plant extracts are effective in cleansing the arteries, capillaries and in strengthening the valves in the blood circulatory system. It is effective in promoting the cellular metabolic activity and cellular respiratory system.

3.4 Additional benefits

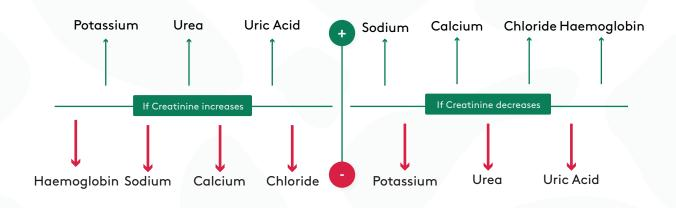
It helps in controlling BP, Diabetes, Heart related Problems, Neurological disorders/ Diabetic neuropathy, Diabetic retinopathy.

4. Important information for people suffering from Chronic Kidney Disease

a. The reason Creatinine level increases

When the Glomerulus Capillary Filters are damaged, the following parameters in the blood vary:

- Creatinine, Potash, Urea and Uric Acid increases
- Haemoglobin, Sodium, Calcium and Chlorides start to decrease



For those suffering from Chronic Kidney Disease, various reasons could lead to the damaging of the Glomerulus Capillary Filters such as



Pain Killers

This hinders the kidneys ability to filter end products of protein such as nitrogenous products like creatinine, urea, uric acid, potash (more than 5.5% of potash level affects the normal functioning of the heart). Accumulation of these toxins will affect all other functions of the kidney which leads to the reduction of hemoglobin levels, calcium levels, sodium levels and the levels of other important micro and macro nutrients.

Creatinine is a nitrogenous end product of proteins, therefore it is very important for people suffering from Chronic Kidney Disease to know which food contains easily digestible proteins and the harder or indigestible proteins. The harder to digest protein or indigestible proteins are wheat and rice which contains about 13-14% of protein, pulses which contain about 20-25% of protein, and meats like beef, chicken, pork and lamb which contain 25-30% of proteins. Examples of easily digestible proteins are leafy vegetables and vegetables which contain 2.9-3% of protein, fish which contains 13-20% of protein and mushrooms which contain 10-20% of protein.

Therefore, during the treatment period, those suffering from Chronic Kidney diseases should try and incorporate easily digestible proteins into their meals, and stick to the strict diet as defined in this book. Although many nephrology dieticians do not advise the consumption of leafy vegetables, and vegetables, the inventor of these health supplements has experimented this successfully on his father. It is important to remember to leach the leafy vegetables and the vegetables before consumption.

5. Frequently Asked Questions

Can Allopathic medicines be consumed along with Miracle drinks Health Supplements? Yes, allopathic medicines can be consumed with Miracle Drinks supplements.

Are there any side effects with consuming Miracle drinks Health Supplements? Does it contain any purified metals, chemicals, etc.? Miracle drinks products do not contain any purified metals or chemicals. Please read the ingredients used to manufacture Miracle drinks products, to check if you are allergic to any of the ingredients. All herbs used for manufacturing Miracle drinks products are considered as Health supplements by the Ministry of Health and Family Affairs (FSSAI) guidelines.

What forms of vegetables can be consumed and in what quantity?

All types of leached vegetables and leafy vegetables except for raw banana can be consumed. Try to incorporate leafy vegetables as much as possible as they have the high levels of Calcium. Vegetables must be leached before consumption.

What type of fruits can be consumed?

Is it minor millets (siridhanya) good for diabetes patients?

All fruits can be consumed in limited quantity. Fruits rich in potassium like Banana should NOT be consumed by chronic kidney patients.

No, all cereals do not have easily digestible carbohydrates, it requires hard manual work other wise it accumulates in the form of glucose, therefore one should consume less than 30% of any type of the cereals in the food.

How much water can be consumed?

Including all the foods, less that I litre of water should be consumed.

Launch of Miracle Drinks in Year 2016



Miracle Drinks range of Ayurvedic Herbal concoctions was launched at the Constitution Club, New Delhi on October 11, 2016 in the August presence of many dignitaries.

[From left to right]: [1] Dr. SM Raju IAS, Eminent medicinal plant Scientist and Inventor of Miracle Drinks product range, [2] Dr. DC Katoch, Advisor to Ministry of AYUSH, Govt. of India, [3] Hon'ble Minister Shri Giriraj Singh, Minister of State for MSME (Independent Charge), Govt of India, [4] Hon'ble Minister Shri Shripad Naik, Minister of State for Ministry of AYUSH (Independent Charge), Govt of India, [5] Hon'ble Justice (Retd) Mr. Rajendra Prasad, Patna High Court, [6] Hon'ble Justice (Retd) Mr. V K Sinha, Patna High Court, [7] Mr. Aditya Pancholi, Actor, Film Producer and Singer, [8] Ms. Zarina Wahab, Actress.

6. Background & Motivation to launch Miracle Drinks product range



scientist, is a recently retired Indian Administrative Service (IAS) officer, having served the country in various positions from 1991 till 2020, across various Departments of the State and Central Government. During his long administrative career, he has been involved in implementing various innovative and path-breaking policies which have been accepted at the State and National Level and have been globally acknowledged for their far-reaching impact on our society.

Dr. SM Raju I.A.S (Rtd.), a pre-eminent medicinal plant

Dr. SM Raju I.A.S (Rtd.) has been carrying out extensive research on medicinal plants for 40+ years now. The trigger for this research was incurable health disorders faced by himself and his family members.

- His father was diagnosed with Acute Renal failure in YR 2008 and was advised organ transplant. Using the curative powers of medicinal plants, and, the ancient formulations detailed in the Charak Samhita, he was able to 'reverse' his father's kidney failure and he recovered completely from Dialysis.
- His son, at the age of 10 years, was diagnosed with AML (Blood Cancer), in YR 2012. A combination therapy of Allopathic medication and Ayurvedic herbal medicine formulations over an extended period of 14 months, lead to complete and successful cure of his Blood Cancer.

33,000+ patient case studies and the passionate research of 40+ years in the field of Herbal medication has led to the propoundment of the proprietary science of Neo-Ayurveda by Dr SM Raju. Neo-Ayurveda is an amalgamation of the principles of Ayurveda (ancient Vedic literature), curative powers of medicinal (herbal) plants co-opted to the Allopathic principles of patient care and therapy. It helps to rejuvenate dysfunc-tional organs in the human body through cell-regeneration process by activation of capillaries and micro-capillaries, thereby allowing people to get healthy again.

The entire product range is 100% herbal | No metals | No use of synthetic ingredients

7. How FOOD works as MEDICINE?

In our ancient Vedic literature, prominence has been given to what we consume. **Aahar Hi Mahaaushad - Charaka (Translation: Food is Medi**-*cine)*. What we eat and consume is central to our health and wellbeing.

Vaidya Jivanam: "With a wholesome diet there is no need for separate medical treatment; with an unwholesome diet, even treatment becomes questionable." In Ayurveda, food is considered as "Mahabhaishajya", the most superior medicine.

In today's world, where lifestyle based disorders are abundant, AYURVE-DA provides long-term and enduring solutions based on a combination of Herbal medications, Diet corrections and Yoga.

[A] Important aspects of "Food as a Medicine": Different types of Food(s) have differing qualities. Broadly, we need to focus on Pro-biotic & Pre-biotic foods. What are Pro-Biotics: These are good bacteria, found in food sources like curd, yogourt, pickle, cheeses, fermented rice etc. These living micro-organisms provide a range of health benefits for the Gut and live in synergy with the other helpful bacteria. Probiotics also help get rid of toxins from the body and kill harmful bacteria by producing natural antibiotics. What are Pre-Biotics: Prebiotics are basically the food for beneficial microbes, which are in the Gut. Food sources are garlic, ginger, soaked feenugreek seeds (methi), sweet potato, banana fruit etc. These foods could be difficult to digest by the body, but fortunately, the good bacteria in the gut use them as food. They travel undigested, from the small intestine into the colon.

[B] Role & Importance of Probiotics and Prebiotics: Today's modern lifestyle that encourages consumption of processed and packaged foods, broad spectrum use of Anti-biotics and other Synthetic medications like Blood Thinners that deliver instant relief (but do not address the underlying cause of the problem) lead to creation of chronic problems like Acidity, High Cholestrol, Diabetes, etc. Combination of Probiotic and Prebiotic foods help is maintaining Gut-Health that contributes to proper nourishment, cell regeneration and health. Health benefits: Probiotics help the digestive system function effectively. They also aid weight loss, improve heart health, and lower blood sugar and blood pressure levels. Probiotics boost your gut's health and ensure a smooth bowel movement. Prebiotics nourish beneficial microbes in the gut, facilitating the formation of healthy colonies of good bacteria. Being a dietary fibre, they help in the smooth movement of food in your digestive tract.

[C] Role of Gut microbes: In our Gut system (Gastro-Intestinal tract), we have millions of beneficial microbes. These microbes get transferred to the Baby from the mother at the time of birth. These gut-microbes are at the heart of extracting' nutrition from consumed foods, and, know which nutrients are required by which cell (organs) of the Body. Accordingly these Microbes release Enzymes that act as a catalyst to separate the nutrients from the food, to nourish the 'under-nourished' cells (organs). Consumption of Probiotics and Prebiotics is an essential ingredient for addressing gut-health and body nourishment requirements. Maintaining and improving gut health is critical for your overall well-being.

Proper nutrition (Food as Medicine) and Enzyme activation leads to Rejuvenation of the dysfunctional organs through cell-generation process by activation of capillaries and micro-capillaries to ensure proper nutrient supply to relevant cells and remove (detox) the toxins and carbon dioxide from there.

For the first time in the World, for 170 unique health disorders, proper dosage and diet standardization has been done to deliver healthy outcomes. This standardization of medicine and diet protocol will help Ayurvedic medical practitioners to prescribe Miracle Drinks products appropriately, with appropriate treatment protocols, to deliver healthy outcomes.

[D] Standardized dosage and administration of herbal medicine, home remedies, diet and yoga for incurable disease: Till date, no practitioner has attempted standardization of dosage and its administration of medical formulations in Ayurveda - which is the basis of Allopathic medicine practice globally. Dr. SM Raju IAS (Rtd.),

in his proprietary science of Neo-Ayurveda had addressed this contemporary requirement successfully, thereby contributing to the scientificity and credibility of Ayurveda in today's time and age.

FOOD S MEDICINE



miracle drinks[®] NEO AYURVEDA Be Healthy Again

miracledrinks.in

You Tube youtube.com/MiracleDrinks/

- f facebook.com/miracledrinks/
- edrinks/ 💌 support@miracledrinks.in
- o miracledrinksofficial
- Doctors consultation No. 080-6904 3800
- Whatsapp on: +91-91089 96005

DISCLAIMER:

This treatment protocol / Diet literature does not replace consultation with a Physician. The author and publisher of the print book / Digital book assume no responsibility for any reactions that directly or indirectly are from the use of supplements / medicines or contents from this digital / printed book.

COPYRIGHT© 2024:

Content in this book is copyrighted by Dr. S.M. Raju and company, M/s Mirocolo Drinks Pvt. Ltd. (MDPL). Any reproduction/ use of this content without proper authorization, by anyone, will tantamount to copyright violations and will attract suitable penal action.